# PH1 PORT HEADLAND

#### **TECHNICAL SPECIFICATIONS**

| Technical Space                | 600m <sup>2</sup>  |  |
|--------------------------------|--|--|
| Target IT capacity             | 1.5MW+   |  |
| Target Rack Capacity           | 260  |  |
| Sustainability Targets         | Behind the meter power<br>generation<br>Leveraging in region renewable<br>energy hubs                              |  |
| Design & construction standard | Designed to Tier III Standards<br>Modular Design & Construction<br>Class Leading for<br>Operational Sustainability |  |
| Practical completion           | August 2023  |  |

- Class Leading Design and Constructed Facility
- Class Leading Operational Sustainability
- NEXTneutral Carbon Offset Program
- High Speed, low latency, fully redundant connectivity via Vocus's NWCS and Horizon Cable Systems
- Seamless Connectivity into NEXTDC's P1 and P2 Sites
- Cloud connect on-ramp available day one for Microsoft ExpressRoute, Amazon Web Services, IBM Cloud & other cloud on-ramps
- Dedicated Private Suites available
- Cyclone rated facilities for critical operations
- SCEC Zone 3 Design



# ONEDC<sub>®</sub> REALTIME INTELLIGENCE

#### COLOCATION AT NEXTDC MEANS CONTROL AND TRANSPARENCY.

Manage your infrastructure on your terms. We give you the tools to empower real-time decision making.

DONEDC

0.88 kW

Temperature

NEXTDC © Copyright 2022 | 2022 Annual General Meeting

# MISSION CRITICAL OPERATIONS

The critical infrastructure that supports the nerve centre of your business

STAFT SHALL

# DIGITAL EVERYTHING

As of October 2022, 5.07 billion people around the world use the internet – equivalent to 63.5 percent of the world's total population.



# AXON ECOSYSTEM

**Transforming** digitally relies on being supported by an ecosystem of specialist networks and partners.

Australia's **most dynamic and network dense partner marketplace** – helping customers embrace an agile and flexible ICT environment to support their digital journey.



# THE INTERNET OF THINGS

### One connected ecosystem

Unlimited computing access

Trillions of sensors

Billions of devices

# 530

Active and planned subsea cables covering over 1.35 million KMs



# 5G

5G

5G

5G

5G

5G

Can connect more than 1 million devices per square KM

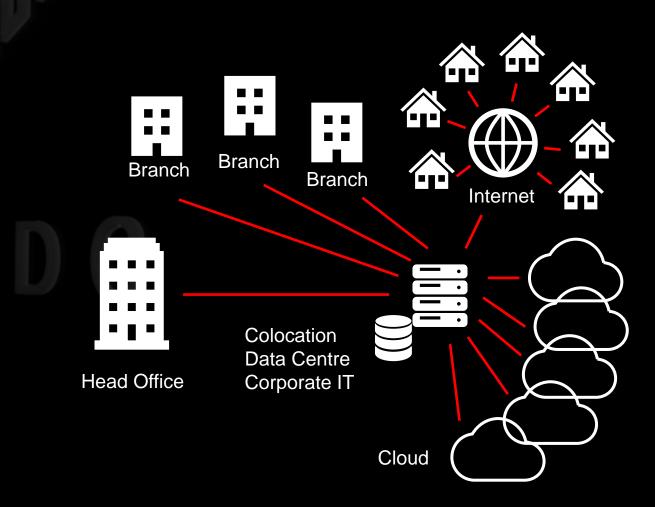
5G



# \$56.74b

Global SATCOM growth by 2029 (9.54 % CAGR)





### RE-ARCHITECTING THE NETWORK IS CRITICAL IN THE 'NEW NORMAL'

N E X .

### LIVING THE VALUES: THE NEXT WAY



#### **CUSTOMER FIRST**

We are obsessed with delivering the world's best customer-experience.



#### **ONE TEAM**

We are an elite team, working together with super stars playing in every position.



#### **BRIGHT IDEAS**

The best way to predict the future is to create it.



#### **PURSUIT OF EXCELLENCE**

We are relentless in our pursuit of excellence, not perfection.



#### **STRAIGHT TALK**

We don't talk bullsh\*t, we have crucial conversations, we disagree and then we commit.

|  | Ş |  |
|--|---|--|

#### **FRUGAL NOT CHEAP**

We spend our money where it matters the most.



# PUTTING CUSTOMERS AT THE CENTRE OF EVERYTHING WE DO

### **DIGITAL INFRASTRUCTURE PLATFORM**

### **ONEDC PLATFORM**

DIGITAL INFRASTRUCUTRE SERVICES PLATFORM

### **AXON NETWORK CONNECTIVITY SERVICES**

CLOUD, CAMPUS, METRO, INTERCAP, SUBSEA

### **MISSION CRITIAL OPERATIONS CENTRES**

5G, SATELLITE, MINING, REMOTE OPERATIONS, FINANCIAL SERVICES, SPACE, SECURITY



HYPERSCALE 100MW – 300MW



MAJOR METRO 10MW – 100MW



**REGION** 1MW – 10MW



**EDGE** 100kW – 1MW

### **EXPONENTIAL GROWTH**



# **\$474b**

Total global cloud revenue by 2022, representing growth of 16%



# **\$18.7b**

Public cloud spend in Australia in 2022. An increase of 17.6% from 2021



# 13.5%

year-on-year growth in cloud infrastructure spending for Q4 of 2021

# **91%**


of businesses have now adopted or have plans to adopt a digital-first business strategy



21.1%

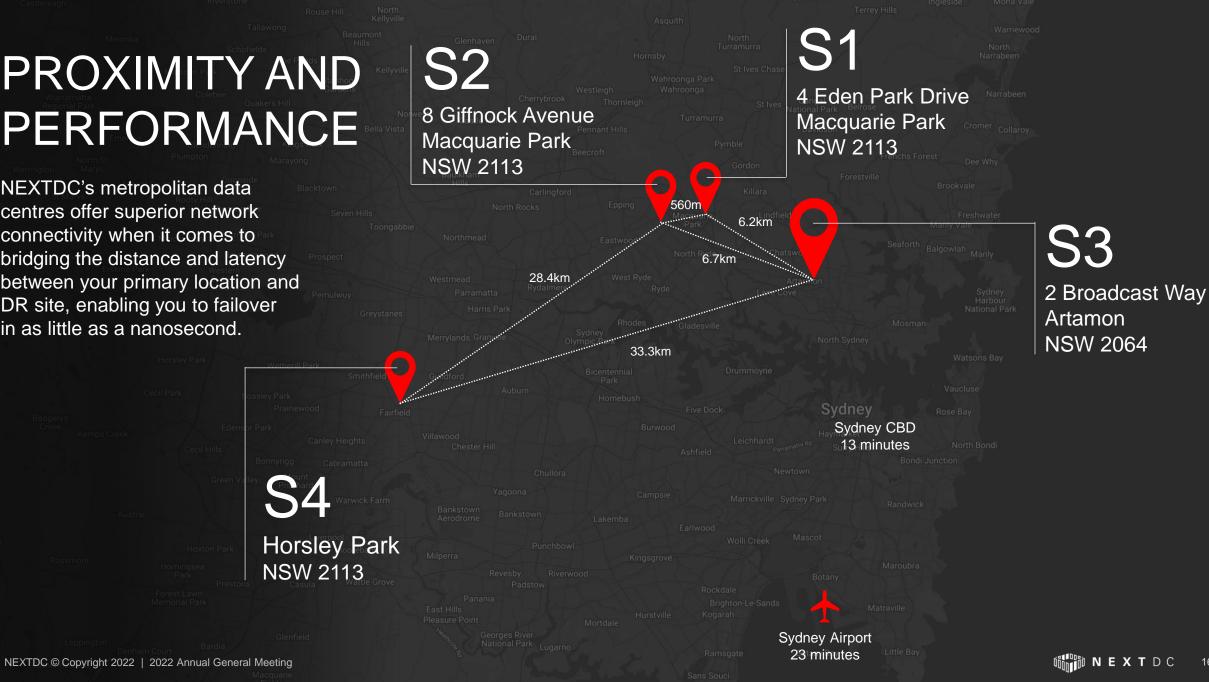
2022-27 CAGR in global digital transformation spend (\$US594.5 -\$US1,558.9 billion)

## **DIGITAL ACCELERATION IN VICTORIA**



# **PROXIMITY AND** PERFORMANCE

NEXTDC's metropolitan data centres offer superior network connectivity when it comes to bridging the distance and latency between your primary location and DR site, enabling you to failover in as little as a nanosecond.



16

# SAFETY IS EVERYONE'S RESPONSIBILITY

#### OUR GOAL IS ZERO INJURIES

NEXTDC is committed to doing everything necessary to achieve this goal.

NEXTDC considers workplace health and safety and incident prevention to be of the utmost importance. It is a vital factor in the ultimate success of the organisation.

We are committed to providing and maintaining a safe and healthy working environment for our people, our customers and our guests. We strive for continuous improvements, ensuring we eliminate the potential for anything which may pose a high risk to anyone who works in or visits a NEXTDC premise and/or uses NEXTDC services.

### **WHS HIGHLIGHTS**

| Operational<br>Safety              | <ul> <li>Safety First corporate goal of ZERO injuries in the workplace</li> <li>ZERO Recordable Lost Time Injuries in FY22</li> <li>Key Performance Indicators to measure, evaluate and report performance</li> <li>Lessons Learnt Program continued, allowing NEXTDC to share incident and near miss learnings between suppliers, customers and partners</li> <li>Safety Shares 'tool box talks' continued in 'all company' meetings to prioritise 'safety first' through lessons learnt</li> <li>Training Needs Analysis conducted across critical facility roles</li> </ul> |
|------------------------------------|--|
| Construction<br>Safety             | <ul> <li>Construction Safety Management System improvements</li> <li>33% reduction in Total Recordable Injury Rate</li> <li>Facilitation of Safety Lessons Learned sharing across all NEXTDC projects</li> <li>Engagement in Safety in Design workshops for new and future projects</li> <li>Partnering with specialist construction safety consultants for key projects to drive safety standards onsite</li> </ul>   |
| Mental Health                      | <ul> <li>Partnership with health services provider, Sonder, to promote organisational wellbeing and Safety.</li> <li>26 employees across the company trained under the Mental Health Policy as Mental Health First Aid Officers by Mental Health First Aid Australia.</li> <li>Partnership with 'Heart On My Sleeve', an initiative equipping people managers with tools to support a team member who has made a mental health disclosure in a human-first way</li> </ul>  |
| WHS Audit<br>Programs              | <ul> <li>Continuation and further alignment of the WHS audit program into the National Operational Excellence Assurance program</li> <li>Independent WHS audits continued as standard for all major construction projects</li> </ul>   |
| COVID-19<br>Safety and<br>Response | <ul> <li>National COVID Safe Plan updated as required by changes in state specific requirements</li> <li>COVID Case Response Procedure and Incident Response Team continued to be in place</li> <li>Paid time off for all employees to receive COVID vaccinations or testing whenever required</li> <li>Continued focus on mental health and NEXTDC's 'The Way We Work' strategy continues to provide flexibility in when and where our team works, providing alternate ways for them to contribute in a post-pandemic world</li> </ul>  |


### SUSTAINABILITY LEADERSHIP

- ISO 9001 and ISO 27001 (Head Office, M1, S1, C1, P1, B1 and B2) and ISO 14001 (M1, S1 and C1)
- Uptime Institute Gold in Operational Sustainability (P1, S1 and B2)
- Australia's first data centres to achieve NABERS 5-Star rating for energy efficiency (M1 and S1)
- 100% Climate Active certified
- Moving towards Task Force on Climate-Related Financial Disclosures (TCFD) compliance
- Founding member of the Melbourne Renewable Energy Project since 2014
- Free e-waste disposal at all sites





### **ROOFTOP SOLAR ARRAYS**



M1

S1

# CARBON NEUTRAL COLOCATION SOLUTIONS



### **OFFSET PORTFOLIO**

Ø



Native Vegetation and Reforestation Cool Fire Burning Renewable Energy

# 80MW WIND FARM

Partnership with the Melbourne Renewable Energy Project











NEXTDC



FED SQUARE









# ENERGY EFFICIENCY

Our evaporative cooling designs allow the engineering team to focus on achieving industry leading PUE to deliver our customers the most energy efficient, lowest operating cost outcomes to support their compute environments and their sustainability goals.

# TRUE ZERO WASTE

A new unified business front





## GLOBALLY RECOGNISED CERTIFICATIONS

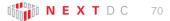








TDC



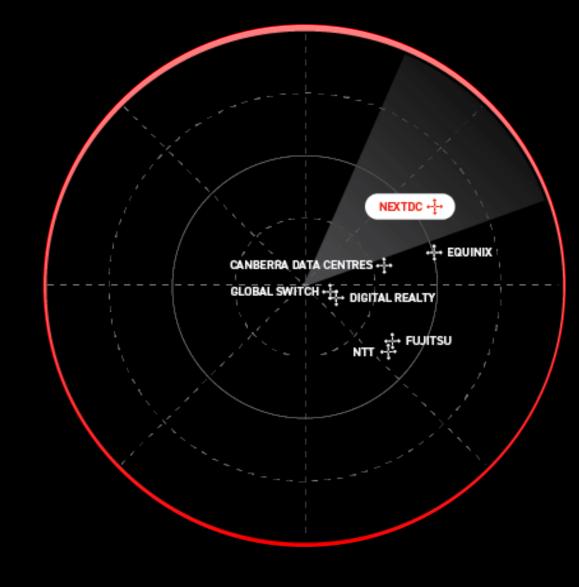
# DATA CENTRE INDUSTRY LEADER

## NEXTDC is recognised as the market leader in the Australian data centre services industry.

NEXTDC is recognised as the leader of premium colocation solutions based on our dedication to delivering exemplary customer value, and the investment we make into data centre management technologies.



#### FROST & SULLIVAN FROST RADAR™



growth index

## CORPORATE SOCIAL RESPONSIBILITY



 $\bigcirc$ 

(<u>;</u>)

#### THE SMITH FAMILY

In partnership with The Smith Family, NEXTDC supports the Learning for Life program which provides early intervention and balanced, long-term support to over 38,000 disadvantaged students across Australia.

#### PLEDGE 1%


NEXTDC is a member of the global Pledge 1% corporate movement. The program allows us to empower our people to give back to the communities where we live and work in by donating 1% employee time to help make the world a better place.

#### WORKPLACE GIVING

NEXTDC's workplace giving program sees NEXTDC match \$1 for \$1 money raised from staff for any one of our six workplace giving partnerships – The Smith Family, beyondblue, Solar Buddy, Red Cross, Cancer Council and UN Women.

#### VOLUNTEER DAYS

NEXTDC provides all staff with three paid volunteer days to enable both our teams and individuals to invest time with their preferred charity or giving back to their local community. WEB 3.0



**Read-only Static** 



## KURZWEIL'S LAW OF ACCELERATING RETURNS

"Technology goes beyond mere tool making; it is a process of creating ever more powerful technology using the tools from the previous round of innovation." **Ray Kurzweil**  The pace of technological progress speeds up exponentially over time because there is a **common force driving it forward.** 

# **S4 SYDNEY**

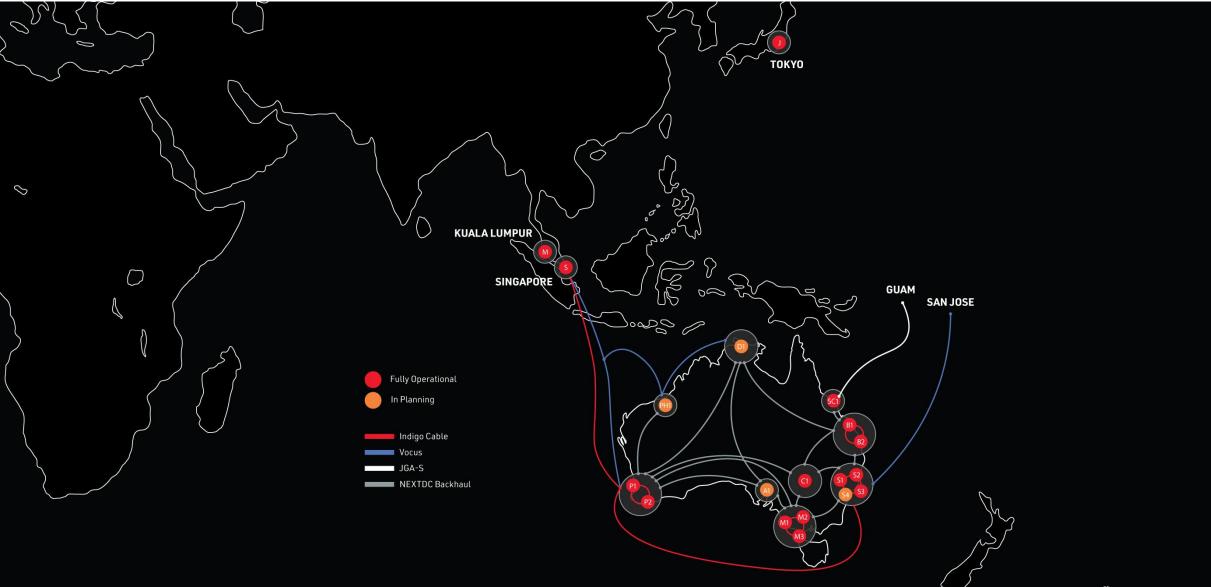
#### **TECHNICAL SPECIFICATIONS**

| Technical Space             | ~124,000m <sup>2</sup> |
|-----------------------------|------------------------|
| Proposed IT capacity        | ~300MW                 |
| Development<br>commencement | FY25+                  |

- S1, S2, S3 and S4 Sydney metropolitan campus will be interconnected via Data Centre Interconnect and AXON
- S4 will provide data centre services to Hyperscale Cloud Providers, enterprise and government in a new Availability Zone within the Sydney region
- Dedicated mission critical space will leverage the scale, resilience, security and connectivity of the S4 data centre and support customers' mission critical operations, office and collaboration space
- AXON cloud connect on-ramp available day one for Microsoft, Amazon Web Services, Google Cloud, IBM Cloud and other cloud on-ramps



### 2022: ASIA'S DIGITAL ECONOMY TO TOP \$200 BILLION



### **FY23 GUIDANCE**



#### Data centre services revenue guidance of A\$340m to A\$355m (up 17% to 22% from FY22)

- Continued strong growth in enterprise, network and partner pipeline driving healthy margin
- Revenue growth assisted by current economic factors with price escalation as well as power cost protection built into contracts and the majority of power costs being passed through
- Inventory available across all markets to drive further enterprise and network opportunities



SUBSTANTIAL

**OPERATING** 

LEVERAGE

#### Underlying EBITDA<sup>1,2</sup> guidance of A\$190m to A\$198m (up 12% to 17% from FY22)

- Strong growth in recurring data centre services revenue, particularly stemming from higher margin enterprise customer contracts
- Second generation facilities continue to drive earnings growth as they expand with marginal incremental facility operating costs
- Company continues to invest in growth platforms, new locations and land expansion



#### Capital expenditure guidance in the range of A\$380m to A\$420m (FY22: A\$605m)

- M3 development on track to achieve practical completion in 1H23, with further capacity added to plan on the back of customer orders
- Further work being undertaken at S3 to complete the construction of the base building, enhancing future inventory delivery
- Integration of SC1 into the NEXTDC national portfolio, with further review of additional Edge locations planned



#### Leading the industry on operations, sustainability, safety and security

- Uptime Institute (UI) Tier IV Certification of Constructed Facility planned for S3 and M3
- Further rooftop solar installations being planned following the completion of new S1 and P1 solar installation in FY22
- Electric vehicle (EV) charging units being introduced at our S2, B2, M2, M3 and S3 facilities for customers and staff

1. Refer to page 32 of the NEXTDC FY22 results presentation for reconciliation to underlying EBITDA in relation to FY22

2. FY22 underlying EBITDA excludes costs related to review works into potential data centre investments in Asia, acquisition opportunities, investment in associates as well as the impact of IFRIC's guidance in relation to customisation and configuration spend on cloud software platforms



# DELIVERING ON

OUR VISION OUR PURPOSE OUR BRAND PROMISE





### NEXTDC

# FUELLING THE DIGITAL ECONOMY

Australia's leading digital infrastructure platform

NEXTDC © Copyright 2022 | 2022 Annual General Meeting

NEXTDO

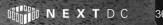
NEXTDC

RBR ADAÖI



# 2022

## 12<sup>th</sup> ANNUAL GENERAL MEETING GENERAL BUSINESS OF MEETIN





# 2022

## 12<sup>th</sup> ANNUAL GENERAL MEETING FIRST ITEM OF BUSINESS

190

Ζ



Generator AF



NEXTDC © Copyright 20

### **Remuneration Report**

"To adopt the Remuneration Report of the Company (as set out in the Directors' Report) for the financial year ended 30 June 2022"



38



# Re-election of Dr Gregory J Clark AC, as a Director

"That Dr Gregory J Clark AC, who retires in accordance with the Listing Rules and Rule 58 of the Company's Constitution and, being eligible, offers himself for re-election, is hereby reelected as a Director of the Company."

| FOR         | AGAINST    | OPEN      |
|-------------|------------|-----------|
| 277,768,669 | 22,673,810 | 1,416,154 |



### Re-election of Ms Jennifer M Lambert, as a Director

"That Ms Jennifer M Lambert, who retires in accordance with the Listing Rules and Rule 58 of the Company's Constitution and, being eligible, offers herself for re-election, is hereby reelected as a Director of the Company."

| FOR         | AGAINST   | OPEN      |
|-------------|-----------|-----------|
| 297,740,331 | 2,720,498 | 1,435,971 |



### Re-election of Mr Stephen M Smith, as a Director

"That Mr Stephen M Smith, who retires in accordance with the Listing Rules and Rule 58 of the Company's Constitution and, being eligible, offers himself for re-election, is hereby re-elected as a Director of the Company."


| FOR         | AGAINST | OPEN      |
|-------------|---------|-----------|
| 300,134,233 | 264,561 | 1,450,257 |



# Approval of grant of Performance Rights to Mr Craig Scroggie

"That, for the purposes of Listing Rule 10.14 and for all other purposes, approval is given for the grant of 196,768 Performance Rights to the Managing Director and Chief Executive Officer, Mr Craig Scroggie, for FY23 pursuant to the Company's long term incentive plan under the NEXTDC Limited Equity Incentive Plan on the terms set out in the Explanatory Memorandum accompanying the Notice of Meeting."


| FOR         | AGAINST    | OPEN      |
|-------------|------------|-----------|
| 289,304,374 | 11,172,264 | 1,415,901 |





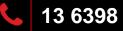


12<sup>th</sup> ANNUAL GENERAL MEETING





#### investorrelations@nextdc.com









linkedin.com/company/nextdc



twitter.com/nextdc



facebook.com/datacentres



youtube.com/user/nextdatacentre

#### DISCLAIMER

This presentation has been prepared by NEXTDC Limited (ACN 143 582 521) ('NEXTDC') and makes statements about it as well as its subsidiaries (together the 'NEXTDC Group'). To the maximum extent permitted by law, no member of NEXTDC Group, or any of its officers, employees, agents or any other party: i) accepts any liability for any loss arising from or in connection with this presentation or the information contained within it, including, without limitation, any liability arising from the fault or negligence relating to its content; ii) makes any representation or warranty and take no responsibility for any part of the presentation or the information contained within it; or iii) makes any representation or warranty, express or implied, as to the accuracy, reliability, completeness or currency of the information contained within it and it does not take into account any individuals investment or financial circumstances. It is not intended to influence any person into dealing with a financial product or provide financial advice and does not constitute an offer to purchase or subscribe for any shares or securities in NEXTDC. Any person contemplating such purchase or subscription is recommended to obtain professional advice.

This presentation contains certain forward-looking statements. Words such as 'continue', 'expect', 'forecast', 'estimated', 'potential', 'likely', 'projected', 'anticipated' or such similar phrases are intended to identify forward looking statements. Similarly, indications of and future guidance on future earning, liquidity and financial position, capex requirements, performance, business performance, project timelines or spend, facility go-live dates, utilisation, initial or total facility capacity or connection rates and projections of these are also forward-looking statements as are statements regarding any internal management estimates and assessments of sales, market competition, service demand and market outlook. Such forward looking statements are not guarantees of future performance and involve known and unknown risks, uncertainties and other factors, many of which are beyond the control of the NEXTDC Group, its officers, employees, agents and advisors and which may cause actual results and outcomes to differ materially from those expressed or implied in this presentation or in such statements. There can be no assurance that the actual outcomes discussed in this presentation will not differ materially from these statements. There are usually differences between forecasts and actual results because events and circumstances frequently do not occur as forecast, and these differences may be material at times.

Investors should not place undue reliance on such forward-looking statements, especially in view of the current and challenging economic, market, climate, supply chain and other uncertainty and disruption including the COVID-19 pandemic. Neither NEXTDC, any member of the NEXTDC Group or their officers, employees, agents or any other person gives any warranty, representation or assurance that the occurrence of the events expressed or implied in any forward looking statement will occur or have or accept any responsibility to update or revise any such forward-looking statement to reflect any change in NEXTDC Group's circumstances or financial condition, status or affairs or any change in the events or conditions on which such statements are based, except as required under Australian law.

#### **BASIS OF PREPARATION**

This presentation incorporates results on a statutory as well and non-statutory basis with financial results presented in AUD unless otherwise stated. Data used for calculating percentage movements have been based on whole actual numbers and estimates where appropriate. Please also see supplementary notes, footnotes, links and additional terms throughout the presentation.



